RESEARCH





Trends in penile cancer: a comparative study between Australia, England and Wales, and the US

James Sewell^{1*}, Weranja Ranasinghe², Daswin De Silva³, Ben Ayres⁴, Tamra Ranasinghe⁵, Luke Hounsome⁶, Julia Verne⁶ and Raj Persad⁷

Abstract

Purpose: To investigate and compare the trends in incidence and mortality of penile cancer between Australia, England and Wales, and the US, and provide hypotheses for these trends.

Methods: Cancer registry data from 1982 to 2005 inclusive were obtained from Australia, England and Wales, and the United States. From these data, age-specific, -standardised and mortality:incidence ratios were calculated, and compared.

Results: The overall incidence of penile cancer in England and Wales (1.44 per 100,000 man-years) was higher than in Australia (0.80 per 100,000), and the US (0.66 per 100,000). Incidence of penile cancer in all three countries has remained relatively stable over time. Similarly, although the mortality rates were also higher in England and Wales (0.37 per 100,000 man-years) compared to Australia (0.18 per 100,000) and the US (0.15 per 100,000), the mortality/ incidence ratios were similar for all three countries.

Conclusions: Penile cancer incidence is low, affecting mainly older men. Rates differ between the three countries, being twice as common in England and Wales as in the other studied regions. Circumcision rates have a potential influence on these rates but are not the sole explanation for the variation.

Keywords: Penile neoplasms, Circumcision, Male, Carcinoma, Squamous cell, Male, Incidence

Background

Invasive squamous cell carcinoma of the penis (hereafter referred to as penile cancer) is a rare disease, the reported rates of which vary widely between countries (Parkin and Muir 1992). Penile cancer predominantly affects older men, but is a disease that carries with it a high psychological impact of treatment. Although penile preserving surgery is becoming increasingly common, partial or total penectomy is sometimes required, in addition to potential chemoradiotherapy for patients with advanced nodal disease.

*Correspondence: jassewell@gmail.com

¹ Department of Surgery, Western Hospital, Gordon Street, Footscray, VIC 3011. Australia

Full list of author information is available at the end of the article



Multiple causative factors for penile cancer have been identified, mostly relating to inflammation of the penis, although cigarette smoking and low socioeconomic status have also been linked to the disease (Dillner et al. 2000; Tsen et al. 2001; Madsen et al. 2008; Maden et al. 1993; Aynaud et al. 1999; Narayana et al. 1982; Daling et al. 2005). In particular, the association between phimosis and penile cancer has been well studied, and a causal link between the two conditions is widely accepted (Larke et al. 2011; Pizzocaro et al. 2010). A link between infant circumcision and penile cancer has been drawn, with a degree of controversy in the literature as some advocate infant circumcision as preventative of penile cancer (Dodge et al. 1963; Morris et al. 2012; Svoboda and Van Howe 2013).

Here we compare the incidence and mortality of penile cancer over a number of years, between Australia, the US

© 2015 Sewell et al. This article is distributed under the terms of the Creative Commons Attribution 4.0 International License (http://creativecommons.org/licenses/by/4.0/), which permits unrestricted use, distribution, and reproduction in any medium, provided you give appropriate credit to the original author(s) and the source, provide a link to the Creative Commons license, and indicate if changes were made.

Methods

Data regarding penile cancer diagnoses and mortality from 1982 to 2005 were obtained from the Australian Institute of Health and Welfare National Mortality Database, the England and Wales Cancer Registry, and from the Surveillance, Epidemiology, and End Results (SEER) Registries in the US. The penile cancer diagnoses for the UK were available only from 1995 to 2003, however mortality data was available from 1982–2005. Nine registries were used when analysing the SEER database (Atlanta, Connecticut, Detroit, Hawaii, Iowa, New Mexico, San Francisco-Oakland, Seattle-Puget Sound, and Utah).

The Australian Institute of Health and Welfare (AIHW) database is the central cancer registry for all cancer incidence and deaths and collates data by all state-based cancer registries in Australia and is a validated and reputable source of data (Australian Institute of Health and Welfare 2012). Similarly, the England and Wales Cancer Registry and SEER database are also previously validated and reputable cancer registry databases in England (Office of National Statistics 2014) and the US (National Cancer Institute 2010), respectively.

Statistics

Age-specific rates were calculated using 5-year age groups capped with an 85 + group and age-standardised incidences were calculated using the Segi World Standard Population (Segi et al. 1957). For the incidence trends, crude incidence was calculated, as age-specific incidence was not available for each year covered.

Mortality rates were calculated per 100,000 man-years and mortality/incidence ratios were calculated using crude incidence and mortality rates.

Incidence rates were calculated for 1- and 5-year periods and incidence trends were calculated using linear regression. Statistics were calculated using one-way ANOVA. Standard error is displayed on figures where applicable.

Statistics were calculated using Microsoft Excel, version 14.1 for Mac OSX (2011).

Literature review

To investigate the prevalence of circumcision, a literature search was performed using the pubmed database with the MeSH terms "circumcision" and "prevalence" AND/ OR "incidence". Papers relevant to the 3 countries being studied were selected and reviewed. Twenty-three articles were reviewed. To ensure relevant papers were not missed, the references of the papers were also reviewed. Ten articles met the search criteria. Non-English articles were excluded.

Results

The incidence of penile cancer increases with age. (Fig. 1) In England and Wales and the US, the peak incidence is in the 85+ age group, while in Australia the incidence peaks in the 80–84 age group.

Data on incidence of penile cancer were available between 1982 and 2005 in Australia and the US, but only for 1995 to 2003 in England and Wales (Fig. 2). The incidence in England and Wales was significantly higher than the incidence in Australia and the US (p < 0.001). Age-standardised incidence was 0.54 in Australia, 0.52 in the US, and 0.87 in England and Wales (Table 1).

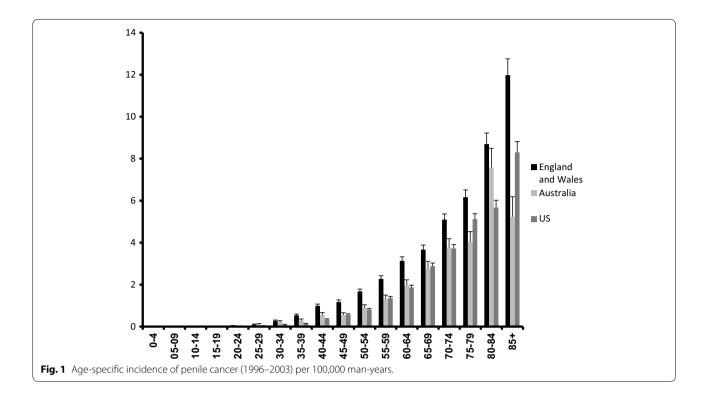
Mortality rates were available between 1982 and 2005 in all studied regions (Fig. 3). Mortality is higher in England and Wales than in Australia or the US (p < 0.001). Mortality/incidence (MI) rates were similar in all studied regions (p = 0.02) (Table 1).

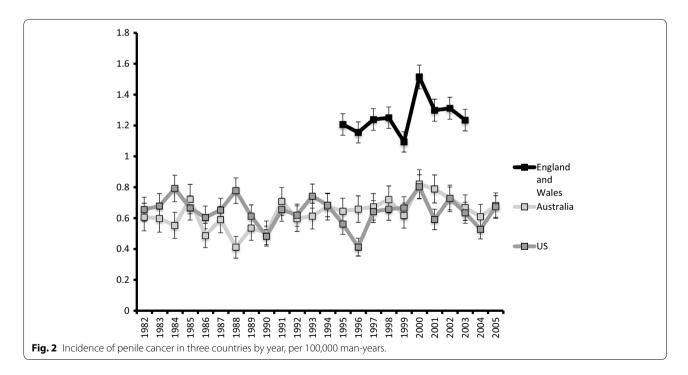
Incidence trends were calculated using linear regression, and proved stable in England and Wales and in the US. A very small but statistically significant increase was observed in the Australian data (0.7% per year, p = 0.006) (Table 1).

Discussion

The data we present here clearly show a significant difference between the incidence of penile cancer in the US, England and Wales, and Australia. While the US and Australian incidences are similar, the incidence in England and Wales is considerably higher. The rates in England and Wales correlate with other published European data; rates in Denmark are similarly high (1.3 per 100,000 man-years) (Baldur-Felskov et al. 2012). Of note, the MI indices of all three countries are similar, suggesting that the treatment and stage of diagnosis of the cancers in all three countries are similar. The incidences of penile cancer in all three studied areas are much lower than the published rates from Africa. The peak in agespecific incidence varied between Australia, the US and England and Wales, peaking in the 80-84 age group in Australia and the 85+ age group in the US and England and Wales.

Trends in incidence show that the rates of penile cancer were stable over the studied period in England and Wales and the US. The Australian data show a very small but statistically significant increase over time. The fact that there has been little change in penile cancer incidence



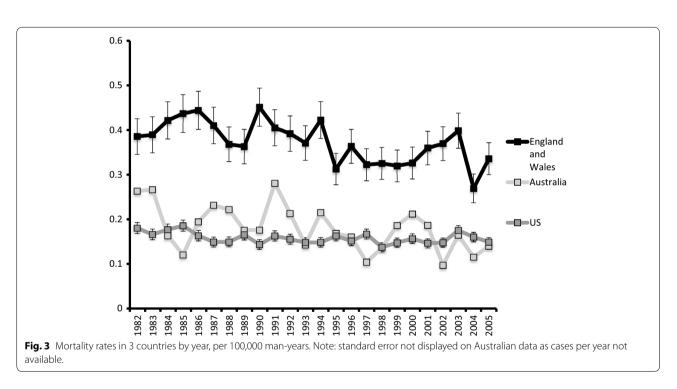


over time suggests that either the aetiological factors are unchanging or that despite changes in individual factors, the overall balance of protective and causative factors has been maintained. The Australian and British populations are broadly similar in their rates of many cancers, with the notable exception of sun-related skin cancers (Parkin 2001; Society AC 2011). The ethnic mix within the population of the

| | 5-year incidence | | | Mortality rates | | | M/I ratio | | | Incidence trend | | |
|-------------------------------------|------------------|----------------|----------------|-----------------|------|------|-----------|------|------|--------------------------------------|-------------------|------------------|
| Year | AUS | US | E&W | AUS | US | E&W | AUS | US | E&W | AUS | US | E&W |
| 1984–88 | 0.55 | 0.70 | _ | 0.19 | 0.16 | 0.42 | 0.36 | 0.32 | _ | - | _ | - |
| 1989–93 | 0.59 | 0.62 | - | 0.20 | 0.16 | 0.40 | 0.33 | 0.33 | - | 7.0% | -10.9% | - |
| 1994–98 | 0.67 | 0.59 | 1.21 | 0.16 | 0.15 | 0.35 | 0.23 | 0.35 | 0.25 | 14.0% | -4.9% | - |
| 1999–2003 | 0.72 | 0.69 | 1.29 | 0.17 | 0.15 | 0.35 | 0.24 | 0.30 | 0.24 | 7.4% | 15.7% | 6.4% |
| 2004–05 | 0.65 | 0.58 | - | 0.13 | 0.15 | 0.30 | 0.20 | 0.34 | - | -10.9% | -15.2% | - |
| ANOVA | p < 0.001 | | | p < 0.001 | | | p = 0.02 | | | Trend by linear regression (p-value) | | |
| Crude incidence | 0.80 | 0.66 | 1.44 | | | | | | | | | |
| Overall age-standardised rate (S.E) | 0.54 (0.15) | 0.52 (0.06) | 0.87 (0.11) | | | | | | | 0.007 (p = 0.006) | -0.002 (p = 0.52) | 0.016 (p = 0.32) |

Table 1 5-year incidence, mortality, and mortality/incidence ratios and incidence trends

Incidence data only available for England and Wales from 1995–2003.



two countries, the diet, and the lifestyles are also similar, meaning that genetic or broad lifestyle factors are less to account for this difference in incidence (Dwyer and Hetzel 1980). Various aetiological factors are proposed to play a role in penile cancer. These generally relate to inflammatory processes that occur in the penis, and include HPV infection, phimosis, lichen sclerosus, and poor penile hygiene (Dillner et al. 2000; Tsen et al. 2001; Madsen et al. 2008; Maden et al. 1993; Aynaud et al. 1999; Narayana et al. 1982; Daling et al. 2005). It seems unlikely that there is a significant and persistent difference in penile hygiene between England and Wales and Australia, so this is unlikely to account for the difference in incidence. Smoking rates have been declining since at least the 1980s, in all three regions (Ng et al. 2014). The rates are similar in each region, meaning that difference in smoking rates is unlikely to account for a difference in penile cancer rates (West et al. 2007; Jha et al. 2002).

Little data has been published about incidence trends for HPV infection, especially in males. A study from Finland, where large serum banks have been collected for many years, suggest increasing rates of HPV infection between the 1980s and 1990s, in women of childbearing age (Laukkanen et al. 2003). Due to widely varying prevalence of HPV infection around the world, this may not hold true in the countries studied in this paper

| Country | Author | Year | Circumcision prevalence/incidence |
|-----------|--|-----------|--|
| Australia | Richters et al. (2006) | 2002 | 59% (prevalence in 16–19 year olds only 31%) |
| Australia | Spilsbury et al. (2003) | 1994–1999 | 8–10% infant circumcision |
| Australia | RACP, Division of Infant and Child Health (2010) | 2010 | 10-20% infant circumcision (estimated) |
| Australia | Darby (2011) | 2000-2010 | 12% neonatal circumcision |
| UK | Gairdner (1949) | 1949 | 20% (estimated) |
| UK | Dave et al. (2003) | 2000 | 15.8% (prevalence in 16–19 year olds 11.7%) |
| UK | Rickwood et al. (2000) | 2000 | 3.8% (circumcision before 15) |
| UK | Cathcart et al. (2006) | 1997-2003 | 3.9%, with 3.1% circumcision before 15 |
| US | American Academy of Paediatrics (2012) | 1998-2008 | 57% infant circumcision |
| US | American Academy of Paediatrics (2012) | 1999-2004 | 79% prevalence |
| US | Centers for Disease Control (2011) | 1999–2010 | 55.8–59.1% infant circumcision |

Table 2 Circumcision rates in Australia, the UK, and the US

(Clifford et al. 2005). With HPV vaccination programmes becoming widespread, it is likely that these rates are falling. Nevertheless, given the long lag time between HPV infection and penile cancer developing, no effect is likely to be seen for many years to come, and this is therefore unlikely to have affected the results of this study.

A link has been drawn between a lack of neonatal/ infant circumcision and an increase incidence of penile cancer. It has been suggested that infant circumcision rather than adult circumcision reduces the risk of penile cancer (Maden et al. 1993; Larke et al. 2011; Schoen et al. 2000). A meta-analysis by Larke et al. (2011) shows an odds ratio of 0.33 for penile cancer in patients who underwent infant circumcision. Much of the early literature concerning the link between penile cancer and circumcision has come from studies conducted in the US and Africa, where different cultural groups routinely perform infant circumcision, and are noted to have lower incidence of penile cancer (Dodge et al. 1963; Wolbarst 1932). However, the findings from Africa may not be directly applicable to a Western setting, given that recorded incidences of penile cancer in African countries are much higher than the global average (Wabinga et al. 2000; Parkin et al. 2008). Despite this, various organisations have published position papers and recommendations regarding infant circumcision, often mentioning an association with penile cancer, but the topic remains under debate (WHO/UNAIDS technical consultation 2007; Fetus and Newborn Committee, Canadian Paediatric Society 1996; American Academy of Pediatrics 1999; Lannon et al. 2000).

To investigate whether circumcision rates could be having an impact on our data, we conducted a review of the available literature regarding circumcision rates. Limited data have been published regarding circumcision rates, but those data which were available is summarised in Table 2. The data available were a mix of population prevalence and yearly incidence, with many of the incidence data being in-hospital neonatal/infant circumcision rates. As the vast majority of circumcisions occur in infancy, incidence rates should roughly correlate with prevalence of circumcision (i.e.: if 10% of the male population are circumcised in infancy, then it would be expected that 10% of the population at a given point in time would be circumcised). Some prevalence data come from cross-sectional studies or surveys, and other data represent expert estimation.

The US and Australia had the highest prevalence and incidence rates, with prevalence in Australia 30-50%, and incidence of infant circumcision 10-20%. Prevalence in the US was 79% and incidence of infant circumcision 55-60%. The UK had much lower circumcision rates than the other two countries, with 15-20% prevalence and an incidence of just 3-4% infant circumcision. Data on England and Wales alone, separating out the rest of the UK, were not available. The fact that incidence in all cases was lower than prevalence is likely due to two factors: (1) reporting of only a subset of circumcisions (infant in-hospital), and discounting religious/cultural circumcisions that occur outside hospital, as well as adult circumcisions, and, (2) falling rates of circumcision. Infant and adult circumcision typically occur for different reasons. There is good inter-study correlation for each of the three countries. However, the studies cannot be aggregated in their results as different methods have been used to obtain values for incidence and prevalence.

As has been previously noted, infant circumcision has been posited to have a protective role in penile cancer (Maden et al. 1993; Larke et al. 2011; Pizzocaro et al. 2010). The rates of infant circumcision are widely different between Australia and the UK, which have broadly similar populations. The differing incidence of penile cancer between the two populations may therefore reflect the protective effect of neonatal circumcision in Australia.

The circumcision rates in the US are much higher than the rates in the other two countries. Although the population demographics and rates of other cancers in the US differ from the other two countries, the incidence of penile cancer is similar to that in Australia (Parkin and Muir 1992; Parkin 2001). It might be expected that if a strong protective effect of infant circumcision were present, incidence of penile cancer in the US would be considerably lower than in the other countries. However, this lack of difference is difficult to interpret, given the many demographic differences between the US population and the other two studied countries. A recent paper using in-depth analysis of the SEER nine registries between 1973 and 2002 found that the penile cancer rate was far higher in Hispanic whites than in other population groups within the US (Barnholtz-Sloan et al. 2007). This is a group that is not highly represented in either England and Wales or Australia, and this may obscure the interaction between circumcision rates and penile cancer incidence when the three regions are compared. It would be interesting to examine circumcision rates in this population for comparison with other populations in the US. However, these data were not available for this study.

Although we see only a tiny rise in penile cancer rates in Australia, and no statistically significant change in incidence in England and Wales as the rate of circumcision has fallen, it is entirely possible that this is due to the long lag between infant circumcision and the peak incidence of penile cancer. Over time, mortality from penile cancer has marginally reduced, presumably with improved treatment, possibly in assessing for and managing early nodal disease. With a generally noted decline in circumcision rates beginning in 1950 and continuing until the present, were a distinct correlation in penile cancer incidence to emerge, it would be likely to begin to be observed in 2020 and trend upwards until 2060.

Limitations from this study include the fact that the use of cancer registry databases, which, while widely accepted, relies on reporting of cancer, either when diagnosed or on a death certificate. This may result in underreporting of disease rates.

Conclusion

Penile cancer is a rare disease, the burden of which falls predominantly on older males. The rates have remained fairly stable between 1982 and 2005 in all three regions. In addition, mortality/incidence ratios were similar across all three regions, suggesting similar treatment outcomes. England and Wales had the highest incidence and mortality rates of penile cancer compared to Australia and US and also the lowest infant circumcision rates and overall circumcision prevalence. This offers some support to previous data suggesting infant circumcision may reduce risk of penile cancer. However, despite having higher circumcision rates in the US, the incidence of penile cancer in Australia and the US were similar, suggesting that the penile cancer incidence is not solely attributable to circumcision rates.

It will be interesting to observe the trends in the incidence of penile cancer over the years to come, as the time interval between change in infant circumcision rates and development of penile cancer grows.

Authors' contribution

BA—Project Development, data collection, data analysis, manuscript editing, supervision. DDS—data collection, data analysis, manuscript editing. LH— data analysis, manuscript editing. RP—project development, manuscript editing, supervision. TR—project development. WR—project development, data collection, data analysis, manuscript editing. JS—project development, data collection, data analysis, manuscript preparation. JV—data analysis, manuscript editing. All authors read and approved the final manuscript.

Author details

¹ Department of Surgery, Western Hospital, Gordon Street, Footscray, VIC 3011, Australia. ² Monash Health, Melbourne, Australia. ³ La Trobe Business School, La Trobe University, Melbourne, Australia. ⁴ St George's Hospital, London, UK. ⁵ Department of Neurology, West Virginia University, Morgantown, USA. ⁶ South West Knowledge and Intelligence Team, Public Health England, Bristol, UK. ⁷ University Hospital Bristol, Bristol, UK.

Acknowledgements

We would like to thank Dr Mark Short, Senior Data Analyst, Cancer and Screening Unit, Australian Institute of Health and Welfare for the Australian Penile cancer data.

Novelty and impact

This is the first paper to compare the incidence and mortality in three regions of the developed world with similar populations. Previous studies looking at incidence of penile cancer have predominantly been focused on single countries. This is also the first paper to correlate population-based circumcision rates between regions of the developed world. This provides new information to further explore the widely-debated topic of the impact of circumcision on rates of penile cancer.

Compliance with ethical guidelines

Competing interests

The authors declare that they have no competing interests.

Ethics statement

The authors affirm that this manuscript does not contain any patient data.

Received: 28 November 2014 Accepted: 29 July 2015 Published online: 14 August 2015

References

American Academy of Pediatrics (1999) Circumcision policy statement. Task force on circumcision. Pediatrics 103:686–693

American Academy of Pediatrics (2012) Task Force on C. Male circumcision. Pediatrics 130:e756–e785 Australian Institute of Health and Welfare (2012) Canberra. http://www.aihw. gov.au/index.cfm. Accessed 11 May 2014

- Aynaud O, Piron D, Bijaoui G, Casanova JM (1999) Developmental factors of urethral human papillomavirus lesions: correlation with circumcision. BJU Int 84:57–60
- Baldur-Felskov B, Hannibal CG, Munk C, Kjaer SK (2012) Increased incidence of penile cancer and high-grade penile intraepithelial neoplasia in Denmark 1978–2008: a nationwide population-based study. Cancer Causes Control CCC 23:273–280
- Barnholtz-Sloan JS, Maldonado JL, Pow-sang J, Guiliano AR (2007) Incidence trends in primary malignant penile cancer. Urol Oncol Semin Orig Investig 25:361–367
- Cathcart P, Nuttall M, van der Meulen J, Emberton M, Kenny SE (2006) Trends in paediatric circumcision and its complications in England between 1997 and 2003. Br J Surg 93:885–890
- Centers for Disease Control, Prevention (2011) Trends in in-hospital newborn male circumcision–United States, 1999–2010. MMWR Morb Mortal Wkly Rep 60:1167–1168
- Clifford GM, Gallus S, Herrero R, Munoz N, Snijders PJ, Vaccarella S et al (2005) Worldwide distribution of human papillomavirus types in cytologically normal women in the International Agency for Research on Cancer HPV prevalence surveys: a pooled analysis. Lancet 366:991–998
- Daling JR, Madeleine MM, Johnson LG, Schwartz SM, Shera KA, Wurscher MA et al (2005) Penile cancer: importance of circumcision, human papillomavirus and smoking in in situ and invasive disease. Int J Cancer J Int Cancer 116:606–616
- Darby R (2011) Infant circumcision in Australia: a preliminary estimate, 2000-10. Aust NZ J Public Health 35:391–392
- Dave SS, Fenton KA, Mercer CH, Erens B, Wellings K, Johnson AM (2003) Male circumcision in Britain: findings from a national probability sample survey. Sex Transm Infect 79:499–500
- Dillner J, von Krogh G, Horenblas S, Meijer CJ (2000) Etiology of squamous cell carcinoma of the penis. Scand J Urol Nephrol Suppl 34(205):189–193
- Dodge OG, Linsell CA, Davies JN (1963) Circumcision and the incidence of carcinoma of the penis and the cervix. a study in Kenya and Uganda Africans. East Afr Med J 40:440–444
- Dwyer T, Hetzel BS (1980) A comparison of trends of coronary heart disease mortality in Australia, USA and England and Wales with reference to three major risk factors-hypertension, cigarette smoking and diet. Int J Epidemiol 9:65–71
- Fetus and Newborn Committee, Canadian Paediatric Society (1996) Neonatal circumcision revisited. CMAJ Can Med Assoc J J Assoc Med can 154:769–780

Gairdner D (1949) Fate of the foreskin. Br Med J 2(4642):1433

- Jha P, Ranson MK, Nguyen SN, Yach D (2002) Estimates of global and regional smoking prevalence in 1995, by age and sex. Am J Public Health 92:1002–1006
- Lannon CM, Bailey A, Fleischman A, Shoemaker C, Swanson J (2000) Circumcision debate. Task force on circumcision, 1999–2000. Pediatrics 105:641–642
- Larke NL, Thomas SL, dos Santos Silva I, Weiss HA (2011) Male circumcision and penile cancer: a systematic review and meta-analysis. Cancer Cause Control CCC 22:1097–1110

Laukkanen P, Koskela P, Pukkala E, Dillner J, Laara E, Knekt P et al (2003) Time trends in incidence and prevalence of human papillomavirus type 6, 11 and 16 infections in Finland. J Gener Virol 84:2105–2109

- Maden C, Sherman KJ, Beckmann AM, Hislop TG, Teh CZ, Ashley RL et al (1993) History of circumcision, medical conditions, and sexual activity and risk of penile cancer. J Natl Cancer Inst 85:19–24
- Madsen BS, van den Brule AJ, Jensen HL, Wohlfahrt J, Frisch M (2008) Risk factors for squamous cell carcinoma of the penis–population-based casecontrol study in Denmark. Cancer Epidemiol Biomark Prev a Publ Am Assoc Cancer Res Cosponsored Am Soc Prev Oncol 17:2683–2691
- Morris BJ, Wodak AD, Mindel A, Schrieber L, Duggan KA, Dilley A et al (2012) The 2010 Royal Australasian College of Physicians' policy statement 'Circumcision of infant males' is not evidence based. Intern Med J 42:822–828
- Narayana AS, Olney LE, Loening SA, Weimar GW, Culp DA (1982) Carcinoma of the penis. Analysis of 219 cases. Cancer 49:2185–2191

- National Cancer Institute (2010) Surveillance, Epidemiology, and End Results Program, vol. 2014. http://seer.cancer.gov/resources/. Accessed 11 May 2014
- Ng M, Freeman MK, Fleming TD, Robinson M, Dwyer-Lindgren L, Thomson B et al (2014) Smoking prevalence and cigarette consumption in 187 countries, 1980–2012. JAMA 311:183–192
- Office of National Statistics (2014) England and Wales Cancer Registry Data, vol 2014. http://www.ons.gov.uk/ons/index.html. Accessed 11 May 2014
- Parkin DM (2001) Global cancer statistics in the year 2000. Lancet Oncol 2:533–543
- Parkin DM, Muir CS (1992) Cancer incidence in five continents. Comparability and quality of data. IARC Sci Publ (120):45–173
- Parkin DM, Sitas F, Chirenje M, Stein L, Abratt R, Wabinga H (2008) Part I: cancer in indigenous Africans–burden, distribution, and trends. Lancet Oncol 9:683–692
- Pizzocaro G, Algaba F, Horenblas S, Solsona E, Tana S, Van Der Poel H et al (2010) EAU penile cancer guidelines 2009. Eur Urol 57:1002–1012
- Richters J, Smith AM, de Visser RO, Grulich AE, Rissel CE (2006) Circumcision in Australia: prevalence and effects on sexual health. Int J STD AIDS 17:547–554
- Rickwood AM, Kenny SE, Donnell SC (2000) Towards evidence based circumcision of English boys: survey of trends in practice. BMJ 321:792–793
- Royal Australasian College of Physicians ICHD (2010) Circumcision of infant males. https://www.racp.edu.au/page/paed-policy. Accessed 11 May 2014
- Schoen EJ, Oehrli M, Colby C, Machin G (2000) The highly protective effect of newborn circumcision against invasive penile cancer. Pediatrics 105:E36
- Segi M, Fujisaku S, Kurihara M (1957) Geographical observation on cancer mortality by selected sites on the basis of standardised death rate. Gan Gann Jpn J Cancer Res 48:219–225
- Society AC (2011) Global cancer facts & figures, 2nd edn. American Cancer Society, Atlanta
- Spilsbury K, Semmens JB, Wisniewski ZS, Holman CD (2003) Routine circumcision practice in Western Australia 1981-1999. ANZ J Surg 73:610–614
- Svoboda JS, Van Howe RS (2013) Out of step: fatal flaws in the latest AAP policy report on neonatal circumcision. J Med Ethics 39:434–441
- Tsen HF, Morgenstern H, Mack T, Peters RK (2001) Risk factors for penile cancer: results of a population-based case-control study in Los Angeles County (United States). Cancer Causes Control CCC 12:267–277
- Wabinga HR, Parkin DM, Wabwire-Mangen F, Nambooze S (2000) Trends in cancer incidence in Kyadondo County, Uganda, 1960–1997. Br J Cancer 82:1585–1592
- West R, Zatonski W, Przewozniak K, Jarvis MJ (2007) Can we trust national smoking prevalence figures? Discrepancies between biochemically assessed and self-reported smoking rates in three countries. Cancer Epidemiol Biomark Prev a Publ Am Assoc Cancer Res Cosponsored Am Soc Prev Oncol 16:820–822

WHO/UNAIDS technical consultation (2007) Male circumcision for HIV prevention: research implications for policy and programming. Conclusions and recommendations (excerpts). Reprod Health Matters 15:11–14

Wolbarst A (1932) Circumcision and penile cancer. The Lancet 219:150–153

Submit your manuscript to a SpringerOpen[®] journal and benefit from:

- Convenient online submission
- Rigorous peer review
- Immediate publication on acceptance
- Open access: articles freely available online
- High visibility within the field
- Retaining the copyright to your article

Submit your next manuscript at > springeropen.com